







WASHBASIN FITTINGS, ACCESSORIES

- AQUAFIT single lever mixer
- AQUALINE-Therm self-closing thermostatic mixer
- STRATOS paper towel dispenser
- PROTRONIC-T electronic wash taps
- AQUACONTACT washbasin fittings with touch sensor
- PROTRONIC-T A3000 open electronic wash taps
- AQUA 3000 open system accessories
- Tap units for multiple wash facilities

SHOWER FITTINGS

- SMARTWAVE shower panels
- AQUALINE-Therm self-closing thermostatic mixers
- AQUACONTACT shower fittings with touch sensor

URINAL FLUSH VALVES

- FLUSH-C urinal flush valve
- FLUSH-S opto-electronically controlled urinal flush valve
- Installation frames for urinals

CHILD-FRIENDLY SANITARY FACILITIES

- WASHINO children's wash-and-play troughs
- AQUAPINO children's single lever mixer
- Classroom sink and base cabinet







12 - 19



20 - 21



22 - 23





AQUAFIT - Single lever mixer

VIEW TYPE / DESIGN ARTICLE NO.



AQUAFIT - single lever mixer with hygiene options

AQUAFIT - single lever mixer DN 15 with mixing cartridge, ceramic discs and adjustable temperature stop, as a pillar mixer for public and commercial sanitary facilities with optional hygiene unit for performing hygiene flushing and thermal disinfection, with aerator and integrated flow controller. For connection to hot and cold water. Full-metal design, polished chromium-plated brass.

with connecting hoses

AQFT0001 2000106659

with connecting pipes

AQFT0002 2000106660

AQUAFIT - single lever mixer DN 15 with mixing cartridge, ceramic discs and thermostatic scald-protection in accordance with DIN EN 1111, for public and commercial sanitary facilities with optional hygiene unit for performing hygiene flushing and thermal disinfection, with aerator and integrated flow controller. Mixing cartridge with thermal regulating unit and safety shut-off in the event of cold water supply failure. For connection to hot and cold water. Fullmetal design, polished chromium-plated brass.

with connecting hoses

AQFT0003 2000106661

with connecting pipes

AQFT0004 2000106662



For performing hygiene flushing and thermal disinfection, the hygiene unit is a required separate accessory.







Hygiene unit for AQUAFIT - single lever mixer for performing automatic hygiene flushing and program-controlled thermal disinfection. Consisting of function block with 2 solenoid valves and an electronic control unit for battery or mains operation, for wall-mounting.

Integrated control functions: hygiene flushing, program-controlled thermal disinfection.

Setting and triggering of function parameters via optional remote control: intervals and flush duration for hygiene flushing, flush duration and cooling down period for thermal disinfections.

for AQUAFIT - single lever mixer with connecting hoses

Z-AQFT0001 2000110483

for AQUAFIT - single lever mixer with connecting pipes

Z-AQFT0002 2000110484

! Necessary accessories (alternatively):

Z-AQCT0003 Battery compartment 2000109466

with battery 6 V DC

Z-PRTRS0001 AC adapter plug 2000105799

Z-AQCT0001 2000109417 Mains power supply

for installation in the wall

+ Optional accessory:

Remote control unit for setting the function parameters

Z-AQUA091 2000101087







AQUALINE-Therm - Thermostatic mixer, STRATOS - paper towel dispenser

/IEW TYPE / DESIGN ARTICLE NO.



AQUALINE-Therm - thermostatic mixer

AQUALINE-Therm - self-closing thermostatic mixer DN 15 as a wall-mounted mixer for wash facilities, with scald-proof Safe-Touch housing, lateral valve-control key, thermostat with metal handle and integrated over-twist protection, lockable swivel spout, projection 176 mm, and laminar flow regulator with integrated flow rate regulator. For connection to hot and cold water, flow duration adjustable, polished chromium-plated brass. With facilities for performing manual thermal disinfection.

AULIUU39	Projection 176 mm	2000110488
AQLT0040	Projection 244 mm	2000110489
AQLT0041	Projection 276 mm	2000110490
with anti-block	ng system (ABS)	

AQLT0042	Projection 176 mm	2000110491
AQLT0043	Projection 244 mm	2000110492
AQLT0044	Projection 276 mm	2000110493





STRATOS - paper towel dispenser

Manual touch free paper towel dispenser for wall mounting, stainless steel, surface satin finished, front with lnoxPlus surface refinement for the reduction of finger marks and better cleaning characteristics (easy to clean), material thickness 1.5 mm, curved front with inspection window, cylinder lock with Franke standard key, capacity 1 paper roll, paper comes automaticly out to pull with hand,

maintenance free mechanic, easy paper roll change mechanism, for rolls with max. width 205 mm and max. diameter 200 mm, paper length is not adjustable one length 260 mm, including stainless steel screws and dowels.

Dimensions (W \times H \times D): 294 \times 385 \times 227 mm

STRX637 2000110533





PROTRONIC-T - Electronic wash taps

/IEW TYPE/DESIGN ARTICLE NO.



PROTRONIC-T - washbasin tap with battery

PROTRONIC-T mains-independent, opto-electronically controlled washbasin tap DN 15 with aerator and integrated flow controller, for connecting to pre-mixed warm water or cold water, two-piece full-metal housing, polished chromium-plated brass. 6 volt battery.

PRTR0002 2000105114

• Optional accessory:

Remote control unit for setting the function parameters

Z-AQUA091 2000101087



PROTRONIC-T - washbasin mixer with battery


PROTRONIC-T mains-independent, opto-electronically controlled washbasin mixer DN 15 with aerator and integrated flow controller, for connecting to hot and cold water, two-piece full-metal housing, polished chromium-plated brass. 6 volt battery.

PRTR0003 with temperature-selection lever 2000105115
PRTR0004 with concealed mixing 2000105116

• Optional accessory:

Remote control unit for setting the function parameters

Z-AQUA091 2000101087



PROTRONIC-T - washbasin tap with plug-in power supply

PROTRONIC-T mains-supplied, opto-electronically controlled washbasin tap DN 15 with aerator and integrated flow controller, for connecting to pre-mixed warm water or cold water, two-piece full-metal housing, polished chromium-plated brass, complete with plug-in power supply. 230 V AC.

PRTR0005 2000105117

• Optional accessories:

Remote control unit for setting the function parameters

Z-AQUA091 2000101087

Extension cable

AQRE915 3 m **2000101456 AQRE916** 10 m **2000101457**

Innovations_2013_INT_EN.indd 6 08/08/2013 13:39







PROTRONIC-T - Electronic wash taps

VIEW TYPE / DESIGN ARTICLE NO.



PROTRONIC-T - washbasin mixer with plug-in power supply

PROTRONIC-T mains-supplied, opto-electronically controlled washbasin mixer DN 15 with aerator and integrated flow controller, for connection to hot and cold water, two-piece full-metal housing, polished chromium-plated brass, complete with plug-in power supply. 230 V AC.

PRTR0006 with temperature-selection lever 2000105118
PRTR0007 with concealed mixing 2000105119

+ Optional accessories:

Remote control unit for setting the function parameters

Z-AQUA091 2000101087

Extension cable

AQRE915 3 m **2000101456 AQRE916** 10 m **2000101457**



PROTRONIC-T - washbasin mixer for water heater

PROTRONIC-T opto-electronically controlled washbasin mixer DN 15 with theft-resistant jet controller, for connecting to open low-level hot water heaters, two-piece full-metal housing, polished chromium-plated brass. With temperature-selection lever and plug-in power supply. 230 V AC.

PRTR0008 2000105120

+ Optional accessories:

Remote control unit for setting the function parameters

Z-AQUA091 2000101087

Extension cable

 AQRE915
 3 m
 2000101456

 AQRE916
 10 m
 2000101457



PROTRONIC-T - washbasin tap with water heater

PROTRONIC-T opto-electronically controlled washbasin tap DN 15 with an open 5 l low-level hot water heater, for connecting to cold water, two-piece full-metal housing, polished chromium-plated brass. 230 V AC.

PRTR0009 2000105121

Remote control unit for setting the function parameters

Z-AQUA091 2000101087

Extension cable

AQRE915 3 m 2000101456 AQRE916 10 m 2000101457



(

AQUACONTACT - Electronic wash tap, PROTRONIC-T - A3000 open wash taps

VIEW TYPE / DESIGN ARTICLE NO.



AQUACONTACT - washbasin fitting

AQUACONTACT - washbasin fitting DN 15 for in-wall installation, with electronic time control, battery-powered or mains operation. For connecting to pre-mixed warm water or cold water. With solenoid valve, dirt strainer, flush-mounting cabinet and stainless steel cover plate with touch sensor with start/stop function and integrated hygiene flushing. Cleaning switch-off can be activated via a reflection code on the sensor, wall spigot polished chromium-plated brass.

AQCT0044	Basic installation kit	2000110841
AQCT0043	Finished installation kit	2000110842

Necessary accessories (alternatively):

Z-AQCT0003 Battery compartment **2000109466**

with battery 6 V DC

Z-AQCT0001 Mains power supply 2000109417

for installation in the wall

AQRE915 Extension cable 2000101456

+ Optional accessory:

Remote control unit for setting the function parameters

Z-AQUA091 2000101087



PROTRONIC-T - A3000 open washbasin tap

PROTRONIC-T - A3000 open non-touch, opto-electronically controlled washbasin tap DN 15, for connecting to pre-mixed warm water or cold water, featuring compact design with control electronics, solenoid valve cartridge and sensor integrated in a stable two-piece full-metal housing, polished chromium-plated brass, with theft-resistant aerator with integrated flow controller, with connecting hose, dirt strainer and waterproof electric T-connector for connecting to the system cable. With facility for externally controlling the options such as fittings settings and communication via ECC function controller, 24 V DC.

PR3O0002 2000105122

! Necessary accessory:

AQUA 3000 open-system accessories



PROTRONIC-T - A3000 open washbasin mixer

PROTRONIC-T - A3000 open non-touch, opto-electronically controlled washbasin mixer DN 15, for connecting to hot and cold water, featuring compact design with control electronics, solenoid valve cartridge and sensor integrated in a stable two-piece full-metal housing, polished chromium-plated brass, with theft-resistant aerator with integrated flow controller, with connection hoses, dirt strainer and waterproof electric T-connector for connecting to the system cable. With facility for externally controlling the options such as fittings settings and communication via ECC function controller, 24 V DC.

PR300003 2000105123

! Necessary accessory:

AQUA 3000 open-system accessories



AQUA 3000 open - System accessories

VIEW TYPE / DESIGN ARTICLE NO.



ECC2 function controller

ECC2 function controller - A3000 open with Ethernet and CAN bus connection for the fittings level and with integrated power supply, real-time clock with calendar function and WEB server. For connecting 32 AQUA 3000 open fittings/electronic system modules or up to 200 m cable length for the purpose of supplying power and external control, e.g. for adjusting fittings and for communication, 230 V AC / 24 V DC

Z-A3OP0011

2000108123



Expansion module I/O

Expansion module (I/O) each with 8 freely programmable digital inputs and floating outputs. For fixed connection to ECC2 function controller (maximum 2 I/O modules per ECC2), with connection cable.

Z-A3OP0012

2000108124

(



Radio module GSM

Radio module (GSM) with antenna connection for mobile remote maintenance of the AQUA 3000 open fittings network and communication by SMS. For fixed connection to the ECC2 function controller, with connection cable.

Z-A3OP0013

2000108125



!! Necessary accessories (alternatively):

Rod antenna for radio module (GSM), can be used with a field strength of 4 to 5 bars in the UMTS-3G network on site

Z-A3OP0015

2000110895

Wall-mounted antenna, can be used with a field strength of 2 to 3 bars in the UMTS-3G network on site

Antenna with amplifier, can be used with a field strength of 0 to 1 bars in the UMTS-3G network on site

Z-A3OP0017





Tap units for multiple wash facilities

VIEW TYPE / DESIGN ARTICLE NO.



Tap unit



Sample model: Tap unit with AQUAFIT - single lever mixer for 2 wash places

Tap unit for 2 to 6 wash places

Ready-to-connect tap unit made of stainless steel for 2 to 6 wash places, for wall-mounting and connection to hot and cold water from the rear, right or left. Housing satin finished with pre-mounted tap connector blocks, isolated stainless steel piping, mounting rail and fastening material.

Model with 600 mm wide washing units

2 wash places, Dimensions of housing (W \times H \times D): 1200 \times 173 \times 72 mm AQFU0001 2000110615

3 wash places, Dimensions of housing (W \times H \times D): 1800 \times 173 \times 72 mm **AQFU0007 2000110621**

4 wash places, Dimensions of housing (W \times H \times D): 2400 \times 173 \times 72 mm **AQFU0013 2000110627**

5 wash places, Dimensions of housing (W×H×D): 3000×173×72 mm **AQFU0019**2000110633

6 wash places, Dimensions of housing (W \times H \times D): 3600 \times 173 \times 72 mm **AQFU0025 2000110639**

Model with 700 mm wide washing units

2 wash places, Dimensions of housing (W \times H \times D): 1400 \times 173 \times 72 mm AQFU0004 2000110618

3 wash places, Dimensions of housing (W×H×D): 2100×173×72 mm

AQFU0010 2000110624

4 wash places, Dimensions of housing (W \times H \times D): 2800 \times 173 \times 72 mm **AQFU0016 2000110630**

5 wash places, Dimensions of housing (W×H×D): 3500×173×72 mm

AQFU0022 2000110636

6 wash places, Dimensions of housing (W \times H \times D): 4200 \times 173 \times 72 mm **AQFU0028 2000110642**



AQUAFIT - single lever mixer



AQUAMIX - self-closing mixer

Choice of taps:

AQUAFIT - single lever mixer DN 15 with mixing cartridge with ceramic discs and thermostatic scald protection according to DIN EN 1111 for tap unit, with angled outlet, connections above each other, for connecting to hot and cold water, full-metal design, polished chromium-plated brass.

AQFT0007 2000110587

AQUAFIT - single lever mixer DN 15 with mixing cartridge with ceramic discs and adjustable temperature limit for tap unit, with angled outlet, connections above each other, for connecting to hot and cold water, full-metal design, polished chromium-plated brass.

AQFT0005 200011058

AQUAMIX-S self-closing single mixer DN 15 for tap unit with angled outlet, connections above each other, for connecting to hot and cold water, adjustable flow duration, full-metal design, polished chromium-plated brass.

AQMXS0002 2000110589





Tap units for multiple wash facilities

TYPE/ DESIGN ARTICLE NO.



Tap unit with hygiene kit for automatic hygiene flushing



Sample model: Tap unit with AQUAMIX - self-closing mixer for 2 wash places

Tap unit for 2 to 6 wash places, incl. hygiene kit

Ready-to-connect tap unit made of stainless steel for 2 to 6 wash places, for wall-mounting and connection to hot and cold water from the rear, right or left. Housing satin finished with pre-mounted tap connector blocks and hygiene kit (6 V DC) for flushing the pipes via the last tapping point, isolated stainless steel piping, mounting rail and fastening material.

Model with 600 mm wide washing units

2 wash places, Dimensions of housin AQFU0002 water connection lef AQFU0003 water connection rig	ž 2000110616
3 wash places, Dimensions of housin AQFU0008 water connection lef AQFU0009 water connection rig	t 2000110622
4 wash places, Dimensions of housin AQFU0014 water connection lef AQFU0015 water connection rig	t 2000110628
5 wash places, Dimensions of housin AQFU0020 water connection lef AQFU0021 water connection rig	t 2000110634
6 wash places, Dimensions of housin AQFU0026 water connection lef water connection rig	t 2000110640

Model with 700 mm wide washing units

AQFU0005 AQFU0006	water connection left water connection right	2000110619 2000110620
3 wash places, AQFU0011 AQFU0012	Dimensions of housing (W × H × D): 2100 × 173 water connection left water connection right	3×72 mm 2000110625 2000110626
4 wash places, AQFU0017 AQFU0018	Dimensions of housing (W×H×D): 2800×173 water connection left water connection right	3×72 mm 2000110631 2000110632
5 wash places, AQFU0023 AQFU0024	Dimensions of housing (W×H×D): 3500×173 water connection left water connection right	3×72 mm 2000110637 2000110638
6 wash places, AQFU0029	Dimensions of housing (W × H × D): 4200 × 17: water connection left water connection right	3×72 mm 2000110643 2000110644

2 wash places, Dimensions of housing (W×H×D): 1400×173×72 mm

Choice of taps:

AQUAFIT - single lever mixer DN 15 with mixing cartridge with ceramic discs and thermostatic scald protection according to DIN EN 1111 for tap unit, with angled outlet, connections above each other, for connecting to hot and cold water, full-metal design, polished chromium-plated brass.

AQFT0007 2000110587

for tap unit including hygiene kit, bypass for hygiene flushing

AQUAFIT - single lever mixer DN 15 with mixing cartridge with ceramic discs and adjustable temperature limit for tap unit, with angled outlet, connections above each other, for connecting to hot and cold water, full-metal design, polished chromium-plated brass.

AQFT0005 2000110585

for tap unit including hygiene kit, bypass for hygiene flushing AQFT0006 2000110586

AQUAMIX-S self-closing single mixer DN 15 for tap unit with angled outlet, connections above each other, for connecting to hot and cold water, adjustable flow duration, full-metal design, polished chromium-plated brass.

AQMXS0002 2000110589

for tap unit including hygiene kit, bypass for hygiene flushing AQMXS0003 2000110590







AQUAFIT - single lever mixer

AQUAMIX - self-closing mixer

) Note:

In an embodiment with hygiene kit, the last tap along the line must be a tap with bypass for hygiene flushing.



SMARTWAVE - Shower panels

VIEW TYPE / DESIGN ARTICLE NO.



SMARTWAVE - shower panel, with AQUAMIX self-closing mixer

SMARTWAVE - shower panel made of Makroblend® with AQUAMIX self-closing mixer DN 15 and with remote actuation technology, for surface installation. With function block mounted directly on the shower head to reduce water stagnation. Shower head with plastic jet plate (0.20 l/s) freely adjustable angle from 17° to 27° and enclosed flow controller (0.15 l/s). For connecting to hot and cold water. Adjustable flow duration. With soft-actuator button, temperature selection knob with integrated over-twist protection, polished chromium-plated full-metal. Housing made of Makroblend® polymer material, colour white (RAL 9016).

AQMX0008 2000107946

SMARTWAVE – shower panel, with AQUALINE-Therm self-closing thermostatic mixer

SMARTWAVE - shower panel made of Makroblend® with AQUALINE-Therm self-closing thermostatic mixer DN 15 and remote actuation technology, for surface installation. With function block mounted close to the shower head to reduce water stagnation, and device for optional bypass solenoid valve cartridge for performing a thermal disinfection. Shower head with plastic jet plate (0.20 l/s) freely adjustable angle from 17° to 27° and enclosed flow controller (0.15 l/s). For connecting to hot and cold water. Adjustable flow duration. With soft-actuator button, thermostat with integrated over-twist protection, polished chromium-plated full-metal. Housing made of Makroblend® polymer material, colour white (RAL 9016).

AQLT0036 2000107947

+ Optional accessories:

Housing extension made of stainless steel for SMARTWAVE shower panel, powder-coated in white (RAL 9016), with height adjustment, for cladding surface pipe installations, including fastening material.

Z-SHOW0008	105 – 165 mm	2000111076
Z-SHOW0009	155 – 260 mm	2000111077
Z-SHOW0010	250 – 360 mm	2000111078
Z-SHOW0011	350 – 460 mm	2000111079

Installation and maintenance kit consisting of isolating valve with hose adapter

Z-SHOW0012 2000110906

➡ Optional accessories for SMARTWAVE with thermostatic mixer:

Z-CTRL0001	Solenoid valve cartridge, 24 V DC	2000111145
Z-AQUA016	Connecting cable for bypass solenoid valve	2000100432
AQRE908	Mains power supply	2000100433
Z-AQUA022	Key switch	2000102675







AQUALINE-Therm - Self-closing thermostatic mixer

TYPE/ DESIGN ARTICLE NO.



AQUALINE-Therm - thermostatic mixer

AQUALINE-Therm - self-closing thermostatic mixer DN 15 as a wall-mounted mixer with scald-proof Safe-Touch housing, lateral valve-control key, thermostat with metal handle with integrated over-twist protection, outlet elbow, screw connector and lockable water volume regulators. For connection to hot and cold water, flow duration adjustable, polished chromium-plated brass. With facilities for performing manual thermal disinfection.

AQLT0045		2000110496
AQLT0046	with automatic	2000110497

shower-pipe evacuation

with anti-blocking system (ABS)

AQLT0047 2000110498 AQLT0048 with automatic 2000110499

shower-pipe evacuation

Optional accessories:

Outlet bend, Ø 18 mm, length 500 mm.

Z-AQUA086 2000101091



AQUALINE-Therm - shower combination

AQUALINE-Therm - self-closing thermostatic mixer DN 15 as a shower combination, wall-mounted mixer with scald-proof Safe-Touch housing, lateral valve-control key, thermostat with metal handle with integrated over-twist protection, shower pipe and AQUAJET-Slimline shower head with plastic jet plate, with enclosed flow controllers 0.20 l/s and 0.15 l/s, screw connections and lockable water volume regulators. For connection to hot and cold water, flow duration adjustable, polished chromium-plated brass. With facilities for performing manual thermal disinfection.

AQLT0049		2000110500
AQLT0050	with automatic	2000110501

shower-pipe evacuation

with anti-blocking system (ABS)

AQLT0051 2000110502 AQLT0052 with automatic 2000110503

shower-pipe evacuation

Model with angle-adjustable shower head AQUAJET-Comfort

AQLT0057 2000110664 **AQLT0058** with automatic 2000110665

shower-pipe evacuation

with anti-blocking system (ABS)

AQLT0059 2000110666 **AQLT0060** with automatic 2000110667

shower-pipe evacuation



AQUALINE-Therm - wall-mounted mixer with hand shower connection

AQUALINE-Therm self-closing thermostatic mixer DN 15 as a wall-mounted mixer with scald-proof Safe-Touch housing, hand shower connection G 1/2 B, lateral valve-control key, thermostat with metal handle with integrated overtwist protection, screw connection and lockable water volume regulators. For connection to hot and cold water, flow duration adjustable, polished chromium-plated brass. With facilities for performing manual thermal disinfection.

AQLT0053 2000110494 AQLT0054 with anti-blocking system (ABS) **2000110495**







VIEW TYPE / DESIGN ARTICLE NO.

AQCT0042



AQUACONTACT - shower fitting

AQUACONTACT - shower fitting DN 15 for in-wall installation, with electronic time control, battery or mains-supplied. For connection to pre-mixed warm water or cold water. With possibility to perform thermal disinfection. With solenoid valve, dirt strainer, flush-mounting cabinet and stainless steel cover plate with touch sensor with start/stop function and integrated hygiene flushing. Cleaning switch-off can be activated via a reflection code on the sensor.

2000108516

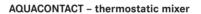
2000100732

7.0.0.00.	adhesive flange	
AQCT0045	Basic installation kit without	2000108515
	adhesive flange	
AQCT0025	Finished installation kit	2000103793
! Necessary a	accessories (alternatively):	
Z-AQCT0003	Battery compartment	2000109466
	with battery 6 V DC	
Z-AQCT0001	Mains power supply	2000109417
	for installation in the wall	
AQRE915	Extension cable	2000101456
Optional according	cessory:	
Z-AQUA091	Remote control unit for setting	2000101087
	the function parameters	

Basic installation kit with







Basic installation kit **with**

AQUACONTACT - shower fitting DN 15 for in-wall installation, with electronic time control, battery or mains-supplied. With thermostatic mixer DN 15. For connecting to hot and cold water. With possibility to perform thermal disinfection, thermostat with metal handle with integrated over-twist protection. With solenoid valve, dirt strainer, flush-mounting cabinet and stainless steel cover plate with touch sensor with start/stop function and integrated hygiene flushing. Cleaning switch-off can be activated via a reflection code on the sensor.

	adhesive flange	
AQRM688	Basic installation kit without adhesive flange	2000065939
AQCT0026	Finished installation kit	2000103794
! Necessary a	accessories (alternatively):	
Z-AQCT0003	Battery compartment with battery 6 V DC	2000109466
Z-AQCT0001	Mains power supply for installation in the wall	2000109417
AQRE915	Extension cable	2000101456
+ Optional acc	cessories:	
Z-AQCT0002	Solenoid valve cartridge, 6 V DC	2000109499
Z-AQUA091	Remote control unit for setting the function parameters	2000101087



AQRM698



VIEW TYPE / DESIGN ARTICLE NO.



AQUACONTACT - shower fitting, for concealed installation

AQUACONTACT shower fitting DN 15 for concealed installation, with electronic time control, battery or mains-supplied. For connection to pre-mixed warm water or cold water. With possibility to perform thermal disinfection. Combined assembly design with touch sensor with start/stop function and integrated hygiene flushing. Cleaning switch-off can be activated via a reflection code on the sensor, for in-wall installation in client-provided switch box, with stainless steel cover plate, solenoid valve fitting group with lockable water volume regulator and dirt strainer.

AQCT0027		2000103795
! Necessary a Z-AQCT0003	accessories (alternatively): Battery compartment with battery 6 V DC	2000109466
Z-AQCT0001 AQRE915	Mains power supply for installation in the wall Extension cable	2000109417 2000101456
+ Optional ac Z-AQUA091	cessory: Remote control unit for setting the function parameters	2000101087





AQUACONTACT - shower panel with glass front for surface installation, with electronic time control, battery or mains-supplied, with thermostatic mixer DN 15. For connecting to hot and cold water. With possibility to perform thermal disinfection, thermostat with metal handle with integrated over-twist protection, AQUAJET-Slimline shower head with plastic jet face with anti-scale system and low aerosol formation, including flow-rate regulator 0.15 l/s. Touch sensor with start/stop function and integrated hygiene flushing. Cleaning switch-off can be activated via a reflection code on the sensor. Housing made of stainless steel with full-surface connected glass front. Bolted, hinged front, visible fitting parts polished chromium-plated.

AQCT0028		2000103796
! Necessary a	accessories (alternatively):	
Z-AQCT0003	Battery compartment with battery 6 V DC	2000109466
Z-AQCT0001	Mains power supply for installation in the wall	2000109417
AQRE915	Extension cable	2000101456
Optional according	cessories:	
Z-AQCT0002	Solenoid valve cartridge, 6 V DC	2000109499
Z-AQUA091	Remote control unit for setting the function parameters	2000101087





Note: Customised imprint available on request.



AOCT0005

AQCT0009

AQUACONTACT - Shower fittings with touch sensor

/IEW TYPE/DESIGN ARTICLE NO.



AQUACONTACT - shower panel, made of stainless steel

AQUACONTACT - shower panel made of stainless steel for surface installation, with electronic time-control, battery or mains-supplied. For connecting to premixed warm water or cold water. With possibility to perform thermal disinfection. Shower head AQUAJET-Slimline with plastic jet face and flow controller 0.20 I/s (0.15 I/s, enclosed). Touch sensor with start/stop function and integrated hygiene flushing. Cleaning switch-off can be activated via a reflection code on the sensor. Housing made of profiled stainless steel with plastic cover caps, visible fitting parts polished chromium-plated.

2000103769

2000103773

Addition	2000100707
with InoxPlus surface finish – easy to clean AQCT0007	2000103770
Model with angle-adjustable shower head AQUAJ	ET-Comfort

with InoxPlus surface finish – easy to clean AQCT0011 2000103774

Necessary accessories (alternatively):

Z-AQCT0003 Battery compartment with battery 6 V DC 2000109466

Z-AQCT0001 Mains power supply 2000109417

for installation in the wall

AQRE915 Extension cable 2000101456

Optional accessory:

Z-AQUA091 Remote control unit for setting 2000101087

the function parameters





AQUACONTACT – shower panel, made of stainless steel, with shower-gel tray

AQUACONTACT - shower panel made of stainless steel for surface installation, with electronic time-control, battery or mains-supplied. For connecting to premixed warm water or cold water. With possibility to perform thermal disinfection. Shower head AQUAJET-Slimline with plastic jet face and flow controller 0.20 I/s (0.15 I/s, enclosed). Touch sensor with start/stop function and integrated hygiene flushing. Cleaning switch-off can be activated via a reflection code on the sensor. Housing made of profiled stainless steel with integrated tray for shower gel and plastic cover caps, visible fitting parts polished chromium-plated.

AQCT0006	2000103775
with InoxPlus surface finish - easy to clean	

AQCT0008 2000103776

Model with angle-adjustable shower head AQUAJET-Comfort AQCT0010 2000103779

with InoxPlus surface finish - easy to clean

AQCT0012 2000103780

! Necessary accessories (alternatively):

Z-AQCT0003 Battery compartment with battery 6 V DC 2000109466

......

Z-AQCT0001 Mains power supply 2000109417

for installation in the wall

AQRE915 Extension cable 2000101456

+ Optional accessory:

Z-AQUA091 Remote control unit for setting 2000101087

the function parameters







VIEW TYPE / DESIGN ARTICLE NO.



AQUACONTACT - shower panel, made of stainless steel, with thermostat

AQUACONTACT - shower panel made of stainless steel for surface installation, with electronic time-control, battery or mains-supplied, with thermostatic mixer DN 15. For connecting to hot and cold water. With possibility to perform thermal disinfection, thermostat with metal handle with integrated over-twist protection. Shower head AQUAJET-Slimline with plastic jet face and flow controller 0.20 I/s (0.15 l/s, enclosed). Touch sensor with start/stop function and integrated hygiene flushing. Cleaning switch-off can be activated via a reflection code on the sensor. Housing made of profiled stainless steel with plastic cover caps, visible fitting parts polished chromium-plated.

AQCT0017	2000103781
with InoxPlus surface finish - easy to clean	
AOCTOD10	2000102702

AQCT0019 2000103782

Model with angle-adjustable shower head AQUAJET-Comfort 2000103785

with InoxPlus surface finish - easy to clean

AQCT0023 2000103786

Necessary accessories (alternatively):

Z-AQCT0003 Battery compartment 2000109466

with battery 6 V DC

2000109417 **Z-AQCT0001** Mains power supply

for installation in the wall

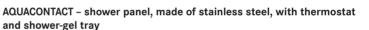
AQRE915 Extension cable 2000101456

+ Optional accessories:

Z-AQCT0002 Solenoid valve cartridge, 6 V DC 2000109499

2000101087 Z-AQUA091 Remote control unit for setting

the function parameters



AQUACONTACT - shower panel made of stainless steel for surface installation, with electronic time-control, battery or mains-supplied, with thermostatic mixer DN 15. For connecting to hot and cold water. With possibility to perform thermal disinfection, thermostat with metal handle with integrated over-twist protection. Shower head AQUAJET-Slimline with plastic jet face and flow controller 0.20 I/s (0.15 l/s, enclosed). Touch sensor with start/stop function and integrated hygiene flushing. Cleaning switch-off can be activated via a reflection code on the sensor. Housing made of profiled stainless steel with integrated shower-gel tray and plastic cover caps, visible fitting parts polished chromium-plated.

2000103787

with InoxPlus surface finish - easy to clean

AQCT0020 2000103788

Model with angle-adjustable shower head AQUAJET-Comfort

AQCT0022 2000103791

with InoxPlus surface finish - easy to clean

AQCT0024 2000103792

Necessary accessories (alternatively):

Z-AQCT0003 Battery compartment 2000109466 with battery 6 V DC

Z-AQCT0001 Mains power supply 2000109417 for installation in the wall

AQRE915 Extension cable 2000101456

08/08/2013 13:39



Innovations 2013 INT EN.indd 17







/IEW TYPE/DESIGN ARTICLE NO.



AQUACONTACT - shower panel, made of MIRANIT-S

AQUACONTACT - shower panel made of mineral material, for surface installation, with electronic time-control, battery or mains-supplied. For connection to premixed warm water or cold water. With possibility to perform thermal disinfection. Shower head AQUAJET-Slimline with plastic jet face and flow controller 0.20 I/s (0.15 I/s, enclosed). Touch sensor with start/stop function and integrated hygiene flushing. Cleaning switch-off can be activated via a reflection code on the sensor. Installed in inspection-capable housing made of polyester resin-bonded mineral material MIRANIT-S with smooth, pore-free surface, satin finished, solid-white colour, visible fitting parts polished chromium-plated.

AQCT0031 2000103800

Model with angle-adjustable shower head AQUAJET-Comfort AQCT0033 2000103802

! Necessary accessories (alternatively):

Z-AQCT0003 Battery compartment 2000109466

with battery 6 V DC

Z-AQCT0001 Mains power supply 2000109417

for installation in the wall

AQRE915 Extension cable 2000101456

2000101087

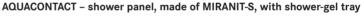
Optional accessory:

Z-AQUA091 Remote control unit for setting

the function parameters







AQUACONTACT - shower panel made of mineral material, for surface installation, with electronic time-control, battery or mains-supplied. For connection to premixed warm water or cold water. With possibility to perform thermal disinfection. Shower head AQUAJET-Slimline with plastic jet face and flow controller 0.20 I/s (0.15 I/s, enclosed). Touch sensor with start/stop function and integrated hygiene flushing. Cleaning switch-off can be activated via a reflection code on the sensor. Installed in inspection-capable housing made of polyester resin-bonded mineral material MIRANIT-S with seamlessly integrated shower-gel tray, with smooth, pore-free surface, satin finished, solid-white colour, visible fitting parts polished chromium-plated.

AQCT0032 2000103803

Model with angle-adjustable shower head AQUAJET-Comfort AQCT0034 2000103805

Necessary accessories (alternatively):

Z-AQCT0003 Battery compartment **2000109466**

with battery 6 V DC

Z-AQCT0001 Mains power supply 2000109417

for installation in the wall

AQRE915 Extension cable 2000101456

+ Optional accessory:

Z-AQUA091 Remote control unit for setting 2000101087

the function parameters





VIEW TYPE / DESIGN ARTICLE NO.



AQUACONTACT - shower panel, made of MIRANIT-S, with thermostat

AQUACONTACT - shower panel made of mineral material, for surface installation, with electronic time-control, battery or mains-supplied, with thermostatic mixer DN 15. For connecting to hot and cold water. With possibility to perform thermal disinfection, thermostat with metal handle with integrated over-twist protection. Shower head AQUAJET-Slimline with plastic jet face and flow controller 0.20 I/s (0.15 I/s, enclosed). Touch sensor with start/stop function and integrated hygiene flushing. Cleaning switch-off can be activated via a reflection code on the sensor. Installed in inspection-capable housing made of polyester resin-bonded mineral material MIRANIT-S with smooth, pore-free surface, satin finished, solid-white colour, visible fitting parts polished chromium-plated.

AQCT0037 2000103807

Model with angle-adjustable shower head AQUAJET-Comfort
AQCT0039 2000103809

Necessary accessories (alternatively):

Z-AQCT0003 Battery compartment 2000109466 with battery 6 V DC

Z-AQCT0001 Mains power supply **2000109417**

for installation in the wall

AQRE915 Extension cable 2000101456

Optional accessories:

Z-AQCT0002 Solenoid valve cartridge, 6 V DC **2000109499 Z-AQUA091** Remote control unit for setting **2000101087**

the function parameters





AQUACONTACT – shower panel, made of MIRANIT-S, with thermostat and shower-gel tray

AQUACONTACT - shower panel made of mineral material, for surface installation, with electronic time-control, battery or mains-supplied, with thermostatic mixer DN 15. For connecting to hot and cold water. With possibility to perform thermal disinfection, thermostat with metal handle with integrated over-twist protection. Shower head AQUAJET-Slimline with plastic jet face and flow controller 0.20 I/s (0.15 I/s, enclosed). Touch sensor with start/stop function and integrated hygiene flushing. Cleaning switch-off can be activated via a reflection code on the sensor. Installed in inspection-capable housing made of polyester resin-bonded mineral material MIRANIT-S with seamlessly integrated shower-gel tray, with smooth, pore-free surface, satin finished, solid-white colour, visible fitting parts polished chromium-plated.

AQCT0038 2000103810

Model with angle-adjustable shower head AQUAJET-Comfort AQCT0040 2000103812

I Necessary accessories (alternatively):

Z-AQCT0003 Battery compartment with battery 6 V DC 2000109466

Z-AQCT0001 Mains power supply 2000109417 for installation in the wall

AQRE915 Extension cable **2000101456**

Optional accessories:

Z-AQCT0002 Solenoid valve cartridge, 6 V DC 2000109499

Z-AQUA091 Remote control unit for setting the function parameters 2000101087









FLUSH-C and FLUSH-S - Urinal flush valves

VIEW TYPE / DESIGN ARTICLE NO.



FLUSH-C - urinal flush valve for in-wall installation

FLUSH-C - urinal flush valve DN 15 for in-wall installation, flush volume and volumetric flow rate are adjustable, with pneumatic self-closing cartridge element, With flush-mounting cabinet, mounting frame and stainless steel cover plate. Including disassembly key for cover plate.

 AQLN0006
 Basic installation kit
 2000107414

 AQLN0005
 Finished installation kit
 2000107687



FLUSH-S - urinal flush valve for in-wall installation

FLUSH-S non-touch, opto-electronically controlled urinal flush valve DN 15 for in-wall mounting. With self-closing solenoid valve cartridge, control electronics with sensor and flush-mounting cabinet, mounting frame and stainless steel cover plate.

Basic installation kit

AQLN0006 2000107414

Finished installation kit, 6 volt battery

PRTR0013 2000108749

Finished installation kit with mains power supply, 230 V AC

PRTR0014 2000108750



Remote control for FLUSH-S urinal flush valves, for setting function parameters

Z-PRTR0001 2000108510







Installation frames for urinals

VIEW TYPE / DESIGN ARTICLE NO.



AQUAFIX installation frame for stainless steel urinals with in-wall flush valve

AQUAFIX installation frame for stainless steel urinals, with pre-mounted basic installation kit for in-wall urinal flush valves FLUSH-S and FLUSH-C. Self-supporting, powder coated, steel-frame construction, TÜV-tested, for individual mounting for dry-wall lining, height-adjustable traverse beam for fastening urinal, fitting connection and outlet mount, pre-mounted for urinal CMPX538, sound-insulated wall duct G 1/2, universal outlet bend DN 50, urinal fastening bolts, building protection and fastening material.

Dimensions (W × H): 525×1440 mm Height adjustment: 0 - 200 mm

Depth adjustment: 135 – 205 mm when using the wall brackets

for pre-wall installation

AQFX0002 2000110549

Note:

For other stainless steel urinals, cross beams must be adapted by the customer.

Finished installation kits (alternatively):

FLUSH-S – non-touch, opto-electronically controlled urinal flush valve DN 15
PRTR0013 with 6 volt battery

PRTR0014 with mains power supply, 230 V AC

2000108750

FLUSH-C - urinal flush valve DN 15

AQLN0005 2000107687





AQUAFIX installation frame for ceramic urinals with in-wall flush valve

AQUAFIX installation frame for ceramic urinals, with pre-mounted basic installation kit for in-wall urinal flush valves FLUSH-S and FLUSH-C. Self-supporting, powder coated, steel-frame construction, TÜV-tested, for individual mounting for dry-wall lining, height-adjustable traverse beam for fastening urinal, fitting connection and outlet mount, sound-insulated wall duct G 1/2, universal outlet bend DN 50, urinal fastening bolts, building protection and fastening material.

Dimensions (W \times H): 525 \times 1185 mm Height adjustment: 0 - 200 mm

Depth adjustment: 135 - 205 mm when using the wall brackets

for pre-wall installation

AQFX0001 2000107413



For the ceramic urinals, cross beams must be adapted by the customer

Finished installation kits (alternatively):

FLUSH-S - non-touch, opto-electronically controlled urinal flush valve DN 15

PRTR0013 with 6 volt battery

PRTR0014 with mains power supply, 230 V AC

2000108750

FLUSH-C - urinal flush valve DN 15

AQLN0005 2000107687





WASHINO - Children's wash-and-play trough

VIEW TYPE/DESIGN ARTICLE NO.



Children's wash-and-play trough WASHINO-2

WASHINO-2 children's wash-and-play trough made of MIRANIT resin-bonded mineral material, colour alpine white. With 2 wash places. Wave-shaped basin, large inner and outer radii of basins, with integrated surge edge, tap landing with a tap hole for each wash place. Waste and overflow valve G 1 1/2 B as a standpipe. Integral back panel for fixing. Mounting material included.

Dimensions (W×H×D): 1100×207×450 mm

SANW200 2000103056



Children's wash-and-play trough WASHINO-3

WASHINO-3 children's wash-and-play trough made of MIRANIT resin-bonded mineral material, colour alpine white. With 3 wash places. Wave-shaped basin, large inner and outer radii of basins, with integrated surge edge, tap landing with a tap hole for each wash place. Waste and overflow valve G 1 1/2 B as a standpipe. Integral back panel for fixing. Mounting material included.

Dimensions (W×H×D): 1600×207×450 mm

SANW215 2000106654



•

Children's wash-and-play trough WASHINO-4

WASHINO-4 children's wash-and-play trough made of MIRANIT resin-bonded mineral material, colour alpine white. With 4 wash places. Wave-shaped basins, large inner and outer radii of basins, with integrated surge edge, tap landing with a tap hole for each wash place. Integrated divider with overflow function made of MIRANIT, blue colour (RAL 5002). Waste and overflow valve G 1 1/2 B as a standpipe for 2 wash places each. Each basin with one waste outlet (distance between the outlets 1000 mm). Integral back panel for fixing. Mounting material included

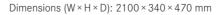
Dimensions (W×H×D): 2100×240×470 mm

SANW205 2000103057



Children's wash-and-play trough WASHINO-Step

WASHINO-Step children's wash-and-play trough made of MIRANIT resin-bonded mineral material, colour alpine white. With 4 wash places (2 wash places with a height difference of 100 mm). Wave-shaped basins, large inner and outer radii of basins, with integrated surge edge, tap landing with a tap hole for each wash place. Integrated divider with overflow function made of MIRANIT, blue colour (RAL 5002). Waste and overflow valve G 1 1/2 B as a standpipe for 2 wash places each. Each basin with one waste outlet (distance between the outlets 1000 mm). Integral back panel for fixing. Mounting material included.



Model with basin left top/right bottom

SANW211 2000103058

Model with basin right top/left bottom

SANW212 2000103059





AQUAPINO - Children's lever mixer, classroom sink, base cabinet

TYPE / DESIGN ARTICLE NO.



AQUAPINO - children's single lever mixer

AQUAPINO - children's single lever mixer DN 15 for washbasins, provided as a pillar mixer with aerator incorporating a flow rate regulator. For connecting to hot and cold water. Mixer cartridge with ceramic discs and adjustable temperature limit. Full-metal design, tap housing in brass, blue EPS-coated (RAL 5002), lever cap in brass, yellow EPS-coated (RAL 1021) with connecting hoses.

AQUA004 2000102817

 Optional accessory: MINITHERM - Thermostat AQRM310

2000065931



Classroom sink

Classroom sink made of MIRANIT resin-bonded mineral material, colour alpine white. With seamless bowl, without overflow, tap landing and sponge tray on the left side, front slightly arched. Rear contoured edge. With tap hole. Including strainer waste DN 32 and fixing material.

Dimensions (W \times H \times D): $600 \times 150 \times 450$ mm

ANMW322 2000106177



Base cabinet

Base cabinet for classroom sink made of melamine coated chipboard, colour white. Floor standing unit closed on three sides with black skirting board and adjustable feet, without back wall, front door with handle and cylinder lock. Including fixing material.

Dimensions (W×H×D): 570×720×391 mm

Door hinge left

WSPL0017 2000107663

Door hinge right WSPL0018







Dart Valley Systems Ltd Kemmings Close Long Road Paignton Devon TQ4 7TW

Tel: +44 (0)1803 529021 Fax: +44 (0)1803 559016 Email: sales@dartvalley.co.uk Web: www.dartvalley.co.uk





WASHROOM SYSTEMS